#### Processes

Creating processes

- Unix: fork() + exec()
- Windows: CreateProcess()

Detecting process termination

- Unix: wait()
- Windows: GetExitCodeProcess()

Today: process communication

#### Starting A Processes

fork.c

#### fork\_parent.c and fork\_child.c

### **Process Control**

- What happens if a parent exits before a child?
- Can a process terminate another process?
- Who cleans up?

# Communication

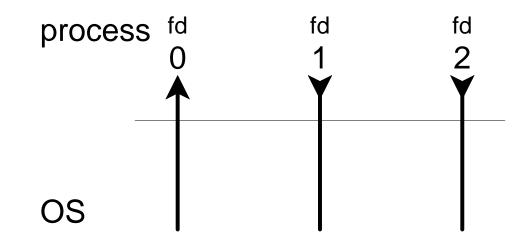
How can processes communicate?

- Command-line arguments
- Files
- Pipes
- Sockets
- Messages
- Shared memory

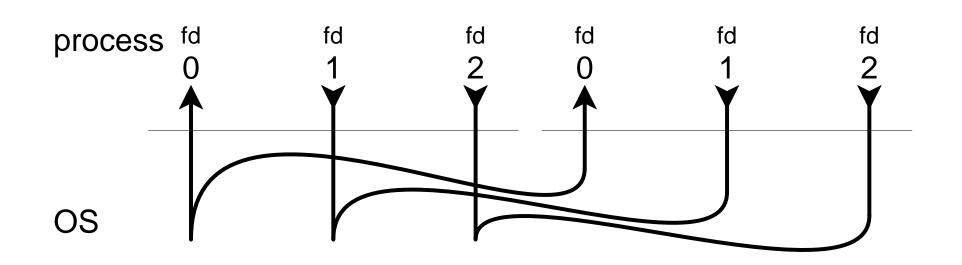
#### **File Descriptors**

```
fgets(buffer, n, stdin)
\Rightarrow read(0, buffer, n)
printf("hi")
\Rightarrow write(1, "hi", 2)
fprintf(stderr, "hi")
\Rightarrow write(2, "hi", 2)
```

### File Descriptors

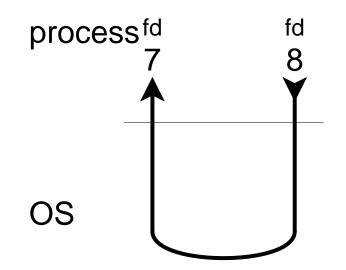


### File Descriptors



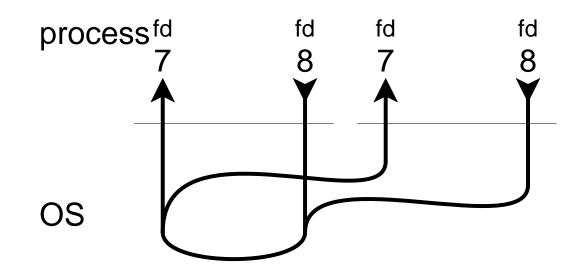
### Pipes

int fds[2];
pipe(fds);



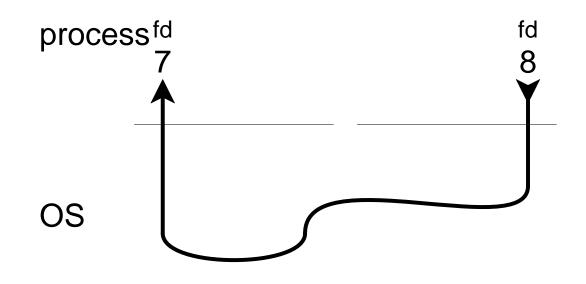
### Pipes

int fds[2];
pipe(fds);



### Pipes

int fds[2];
pipe(fds);



### **Using Pipes**

pipe() and dup2():

pipe\_parent.c and pipe\_child.c

### Buffering

Beware of pipe buffer limits

echo\_parent.c and echo\_child.c

### Message Passing

```
main() {
    ...
    q_id = msgget();
    if (fork() != 0)
        producer();
    else
        consumer();
}
```

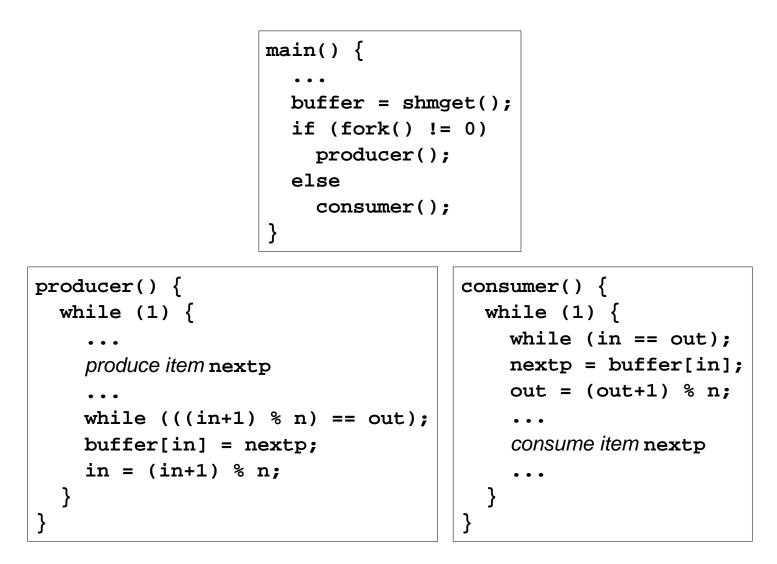
```
producer() {
  while (1) {
    ...
    produce item nextp
    ...
    msgsnd(q_id, nextp);
  }
}
consume item nextp
....
```

can also use msgtok(ftok()) after fork()

#### Message Passing vs. Pipes

Can you build message passing on top of pipes?

## **Shared Memory**



can also use shmget(ftok()) after fork()

Lots of problems with this code...

### Shared Memory vs. Message Passing vs. Pipes

Can you build shared memory on message passing? On pipes?

How about the other direction?

- Direct vs. indirect messages
- Sockets
- RPC

### From Processes Threads

For processes to cooperate:

- Create several processes
- Arrange a way to share data
- Context switch back and forth between the processes

Unfortunately, these operations are relatively *inefficient* for the machine and *inconvenient* for programmers.

### From Processes Threads

What is shared between processes?

- Code is shared if we never call exec()
- Data is shared since that's the point
- Privileges are shared
- **Resources** are shared (open files and sockets)

What is not shared?

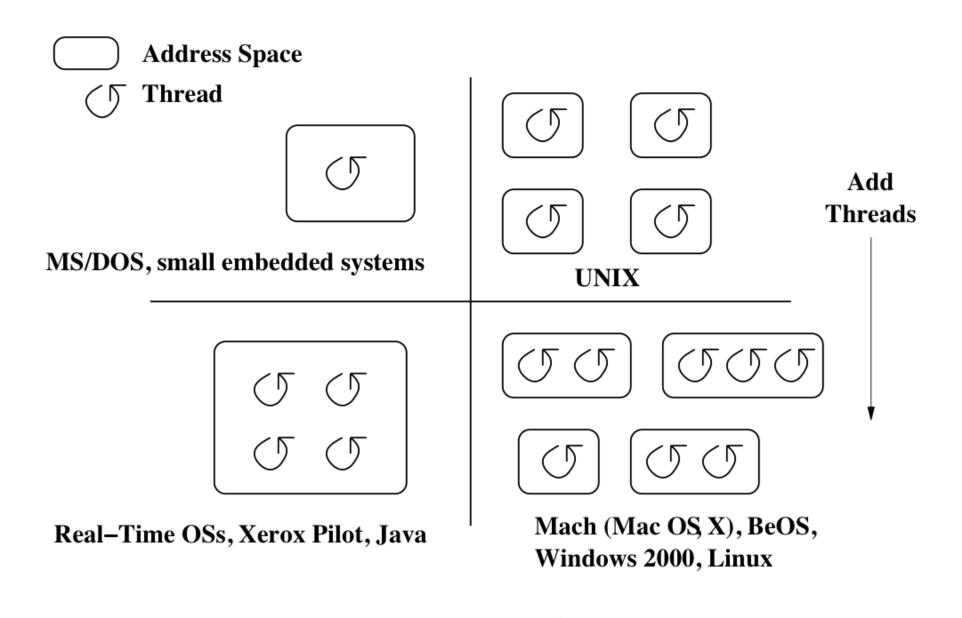
• Execution state: PC, SP, registers

### Threads

**Key idea:** Separate the concept of a process from its execution context.

- **Process**: address space, privileges, kernel resources
- Thread: execution state (PC, SP, registers)

### **Processes and Threads**



Add Processes

### Threads

- Every thread belongs to a particular process
- Processes are like containers that can hold many threads (and all threads die when their process exits)
- Threads are the unit of CPU scheduling
- Switching between threads in the same process is more efficient than switching between processes

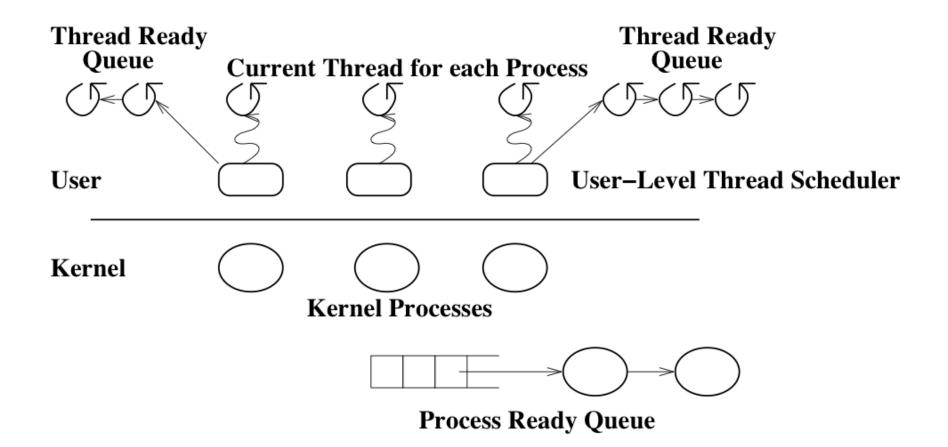
### Kernel vs. User Threads

 A kernel thread is a thread that the OS knows about

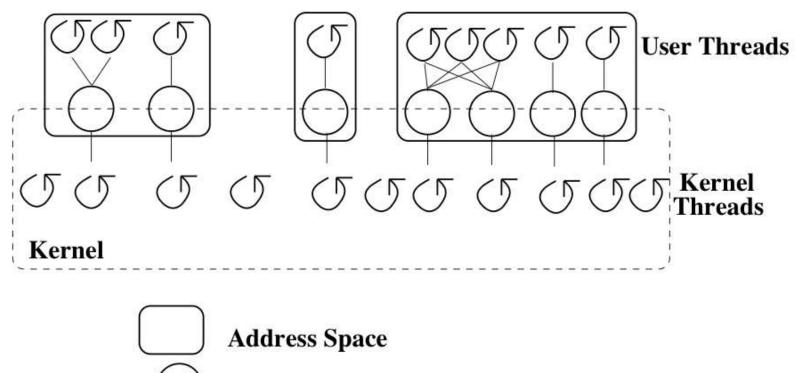
#### a.k.a. lightweight process

- $^{\circ}$  OS schedules threads instead of processes
- A **user thread** is a thread that the OS doesn't know about
  - Faster and more flexible in principle
  - Not in parallel, problems with blocking system calls
- A mixture  $\Rightarrow$  many-to-many models

### **User Threads**



### **Kernel Threads**



Lightweight process

**5** Thread

### **Using Threads**

```
item buffer[n];
main() {
    ...
    pthread_create(producer);
    consumer();
}
```

```
producer() {
                                      consumer() {
  while (1) {
                                        while (1) {
                                           while (in == out);
     . . .
    produce item nextp
                                           nextp = buffer[in];
                                           out = (out+1) % n;
    . . .
    while (((in+1) % n) == out);
                                           . . .
    buffer[in] = nextp;
                                           consume item nextp
    in = (in+1) \% n;
                                           . . .
                                         }
                                       }
}
```

### Threads for Now

For now, it's enough to know that threads exist.

Later, we'll get back to this topic, along with the synchornization tools that you need to make it work.

### New Homework

HW2:

Implement a simple Unix shell