

Compass: <u>Comp</u>rehensive <u>Analytics on Sentiment for Spatiotemporal Data</u>

Use Case: Spatio-temporal Sentiment Analysis of US Election



Debjyoti Paul, Feifei Li, Murali Krishna Teja, Xin Yu, Richie Frost [deb, lifeifei, teja614, xiny, rfrost]@cs.utah.edu School of Computing, University of Utah



Abstract

With the widespread growth of various social network tools and platforms, analyzing and understanding social response and crowd reaction to important and emerging social issues and events through social media data is increasingly an important problem. However, there are numerous challenges towards realizing this goal effectively and efficiently, due to the unstructured and noisy nature of social media data. The large volume of the underlying data also presents a fundamental challenge. Furthermore, in many application scenarios, it is often interesting, and in some cases critical, to discover patterns and trends based on geographical and/or temporal partitions, and keep track of how they will change overtime. This brings up the interesting problem of spatio-temporal sentiment analysis from large-scale social media data. This paper addresses this problem with a framework called Compass.

Motivation

- People are open to share views on public events
 - Twitter, Facebook, news blogs
 - Emergency and calamity services
 - Apps with location information
- Spatio-temporal factors:
 - Crowd reaction/response reveals pattern with spatial information.
 - Crowd response on events changes with time.
- Collective crowd opinion matters:
 - Gauge community influence of events
 - Local/global socio-economic concerns
 - Local Health-Food indicators
 - Local Ad-targeting framework

Challenges

- Large volume of data
- Realtime
- Clean up/filter non-relevant data
- Generic Topic Classification techniques
- Sentiment Analysis
- Adhoc query support
- Information representation

Demo: http://estorm.org/

Code: Will be released soon in Github



Compass

A framework with **minimal** human hand curation

- Scalable
- Streaming and batch
- Easy configurable
- Pluggable
 - Data Sources
 - Machine learning models
- Adhoc pluggable modules
 - Bursty Event Detection module
- Analytics Support
 - SIMBA- Spatial In-memory Big Analytics (SIGMOD 2016)
- APIs for User Interface (UI)

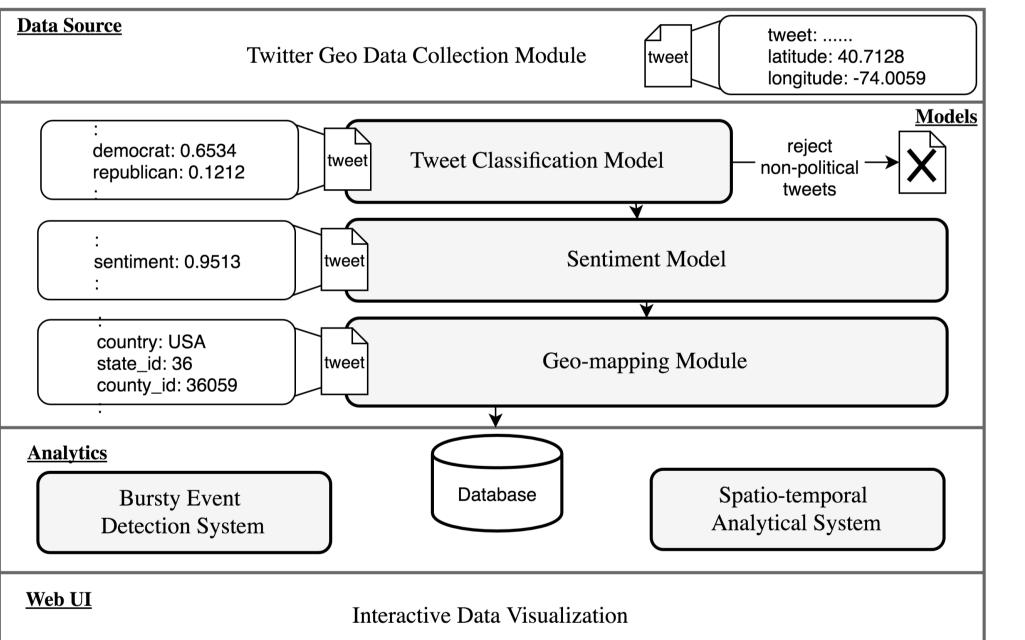
Bursty events results

Date	Keywords	b_{r+}	b_{r-}	b_{d+}	b_{d-}			
Date	_	Event Description						
19th	debatenight, debate	11.8	8.3	5.6	7.4			
Oct	Trump, answer the	Flash Poll Trump Wins Final Presidential						
	question, power transfer	Debate						
12th	sexual assault, sexual	2.2	2	1.8	1.5			
Oct	predator, grabbing,	Women Accuse Trump of inappropriately						
	dressing rooms	touching them						
9th	debate tonight, jumping	15.8	10.0	5.9	7.7			
Oct	ship, tape	Trump and Clinton face off second presi-						
		dential debate						
7th	Women, sexual assault,	3.4	4.8	1.6	2.02			
Oct	Respect, abuse, hated	Tape leaks showing Trump talking about						
		groping women						
4th	Pence, Kaine, crazy sys-	4.0	2.6	2.2	2.7			
Oct	tem, Poor Black, tax re-	Kaine and Pence face off in vice presidential						
	turns	debate						
28th	Clinton, answer ques-	2.3	1.9	1.9	1.72			
Sep	tions, FBI, won the de-	Clinton slams Trump in blistering presi-						
	bate	dential debate						
10th	BasketOfDeplorables,	1.72	1.3	1.3	1.7			
Sep	Trump supporters,	Clinton called out for Trump supporter de-						
	voters	plorable						
29th	Huma Abedin, Separate,	1.85	1.4	0.7	0.8			
Aug	Joe, Breitbart	Clinton aide Abedin separates from Weiner						
25th	DNC convention, Demo-	1.3	1.1	2.3	2.0			
Jul	cratic, Hillary, Michelle,	Democratic National Convention Philadel-						
	emails	phia						
21th	Make America Great,	2.2	1.1	2.0	2.3			
Jul	trumps speech, support-	Trump accepts Republican presidential						
	ers, jobs	nomination						
	GOP convention.	2.5	1.4	1.1	0.97			
18th	,	2.0	1.1		Republican National Convention in Cleve-			
18th Jul	Trump, RNC, RNC in				n in Cleve-			

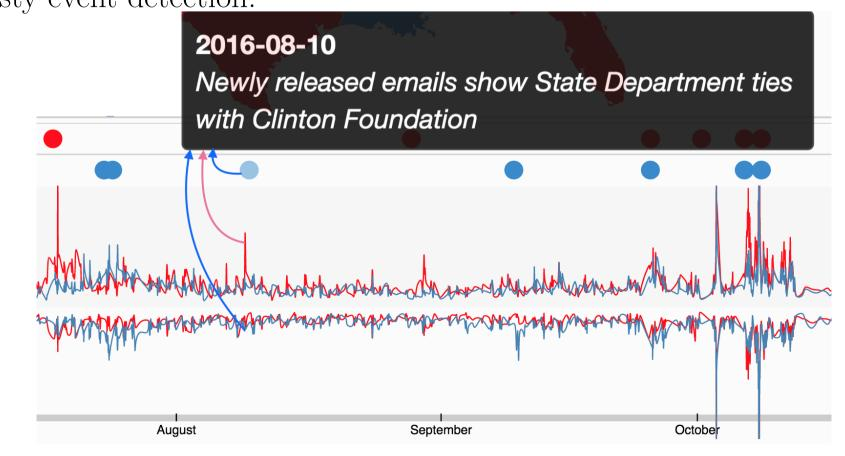
Sample of bursty event scores from Bursty Event Detection module

Compass Architecture – US Election

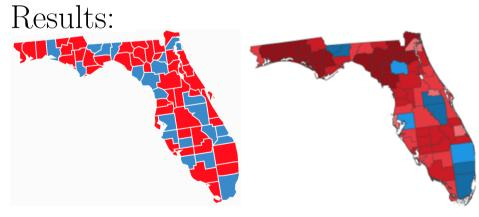
US Election Compass architecture:



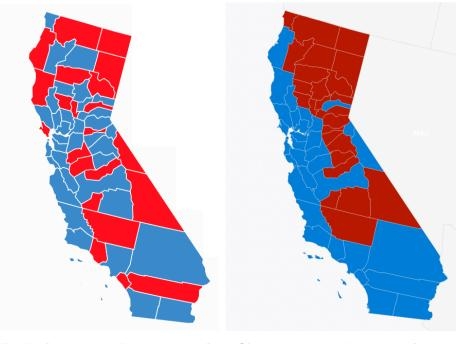
Bursty event detection:



- Geotagged tweet collection
 - 1% Streaming API
 - Location based search API
 - Prioritize queries based on density
 - Partition of query location
- Tweet Classification Model
 - Political classification
 - Party classification - Minimal human curation
- Sentiment Analysis Model
- State-of-the-art sentiment models
- Generic classification excluding emoticons
- Bursty Event Detection Model
 - A novel approach, to define events likely to be popular in near future.
- Spatio Temporal Analysis Framework
 - Databases with support from SIMBA and Apache Spark.
- Visualization



Florida State Left: Compass; Right: Actual



California State Left: Compass; Right: Actual